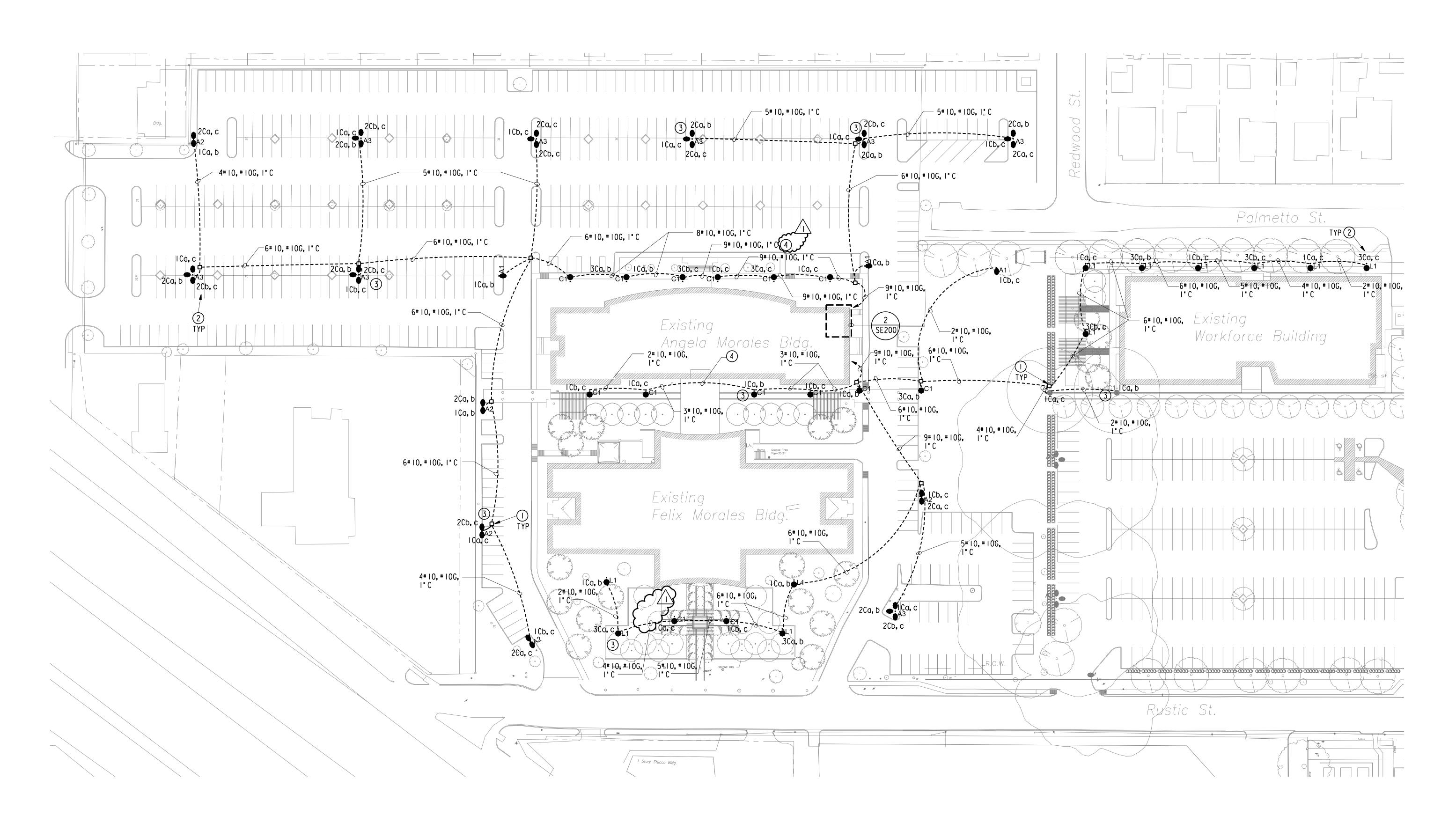


70E site dgn 3:58:18 AM

- A. RE: SE.000 FOR ADDITIONAL GENERAL NOTES, SYMBOLS AND ABBREVIATIONS.
- B. ALL MANHOLE AND PULL BOX LOCATIONS SHALL BE STAKED AND REVIEWED BY THE ARCHITECT, AND HCC PROJECT MANAGER PRIOR TO INSTALLING MANHOLES OR PULLBOXES.
- C. SCHEDULE ALL SHUT DOWNS WITH HOUSTON COMMUNITY COLLEGE FACILITIES GROUP A MINIMUM OF 30 DAYS PRIOR TO SHUT DOWN. ALL SHUT DOWNS WILL BE DONE AFTER HOURS OR AS APPROVED BY HOUSTON COMMUNITY COLLEGE, IN WRITING. LIMIT THE DURATION OF SHUT DOWNS.

- () EXISTING CENTERPOINT POWER POLE TO REMAIN.
- 2 NEW CENTERPOINT TERMINAL POLE.
- 3 NEW UNDERGROUND DUCTBANK PER CENTERPOINT ENERGY STANDARDS.
- (4) COORDINATE THE REMOVAL OF THE OVERHEAD SERVICE AND SERVICE POLES WITH CENTERPOINT ENERGY AFTER THE PERMANENT UNDERGROUND SERVICE HAS BEEN INSTALLED
- AND ALL LOW VOLTAGE VENDORS CABLING HAS BEEN RELOCATED. 5 NEW CONCRETE PULL BOX, 36" X36" BY DEPTH AS REQUIRED. STAKE LOCATION FOR REVIEW BY ARCHITECT PRIOR TO INSTALLATION.
- (6) NEW CENTERPOINT PAD MOUNTED SERVICE TRANSFORMER. REFER TO SE300 FOR DETAILS.
- INSTALL (4) 4" EMPTY CONDUITS WITH PULLSTRINGS AND COORDINATE THE RELOCATION OF THE OVERHEAD UTILITIES TO UNDERGROUND WITH THE LOW VOLTAGE VENDORS, ALSO COORDINATE
- 9 EXISTING CENTERPOINT POLE STREET LIGHT FED UNDERGROUND TO REMAIN.
- COORDINATE WITH CENTERPOINT TO REPLACE THE EXISTING WOODEN POLE STREET LIGHT WITH A NEW STEEL POLE PROVIDED BY CENTERPOINT. BACKFEED THIS POLE FROM THE EXISTING POLE UNDERGROUND, RE: NOTE 9. PROVIDE 2" CONDUIT (SCHEDULE 40, SCHEDULE 80 UNDER DRIVES) PER CENTERPOINT STANDARDS.
- (I) EXISTING BUSSED WEATHER HEADS SERVING BUILDINGS TO BE REMOVED AFTER NEW SERVICE IS
- 12 NEW TRAFFIC RATED PULL BOX, 36" X36" BY DEPTH AS REQUIRED. CAPTURE THE EXISTING UNDERGROUND FEEDER TO THE ANGELA MORALES BUILDING AND BACKFEED FROM THE NEW PAD MOUNTED CENTERPOINT TRANSFORMER, RE: SE300.
  13 NEW TRAFFIC RATED PULL BOX, 36" X36" BY DEPTH AS REQUIRED. CAPTURE THE EXISTING UNDERGROUND FEEDER TO THE FELIX MORALES BUILDING AND BACKFEED FROM THE NEW PAD MOUNTED CENTERPOINT TRANSFORMER BE: SE300.
- MOUNTED CENTERPOINT TRANSFORMER, RE: SE300.
- (14) EXISTING PRIMARY POWER AND TELEPHONE SERVICE POLE TO BE REMOVED AFTER SERVICES ARE BACKFED. PROVIDE IN GROUND SPLICE BOX AND EXTEND (2) 4" EMPTY CONDUITS TO EXISTING POLE. COORDINATE EXACT REQUIREMENTS WITH TELEPHONE PROVIDER.
- (15) EXISTING PRIMARY TERMINAL POLES SERVING CENTERPOINT PAD MOUNTED TRANSFORMERS FOR WORK FORCE AND LEARNING HUB BUILDINGS TO REMAIN.
- (6) EXISTING TRANSFORMER POLE WITH LIGHT TO REMAIN TRANSFORMER IS SERVING 120V POWER FOR POLE LIGHT TO BE RELOCATED BY POWER COMPANY.
- (17) EXISTING OVERHEAD PRIMARY TO REMAIN.
- (18) EXISTING UNDERGROUND 120V POWER SERVING LIGHT POLE TO REMAIN.
- (19) EXISTING OVERHEAD 120V LIGHTING POWER TO BE REMOVED BY CENTERPOINT.
- (20) EXISTING MAIN SWITCHBOARD LOCATION.
- (2) EXISTING SERVICE CONDUITS, FIELD VERIFY EXACT ROUTING.
- 2 COORDINATE ROUTING OF NEW ELECTRICAL SECONDARY DUCT BANK WITH THE EXISTING WATER AND SANITARY PIPING. REFER TO CIVIL PLANS FOR ADDITIONAL INFORMATION.

HC
Houston Community College System
Hccs-Construction Department 3100 Main, 12th Floor Houston, Texas, 77002 Voice: 713.718.5168 reynaldo.pradia@hccs.edu
THOMAS J. BEUKE THOMAS
Issue: <u>3-02-12</u> Issued for Bid and Construction <u>3-26-12</u> ADD #1
Ilewelyn-davies sahni        architecture + planning + design        5120 Woodway, Suite 8010        Houston, TX 77056        p: 713.850.1500        f: 713.850.1023        e: info@theldnet.com
EBSC Engineers & Consultants Inc. E&C State of Texas Registration No. F-003068 1010 Lamar, Suite 650 Houston, Texas 77002 Tel 713/580-8800 Fax 713/580-8888 www.eceng.com
Eastside Campus
6815 Rustic Houston, TX 77087
E&C Project No.: 2670.00 A/E Project No.:
Drawn By: MHS Checked By: TJB CAD File: MHS
Ownership of Instruments of Service: All reports, plans, specifications, computer files, field data, notes & other documents and instruments prepared for Houston Community College System as instruments of service shall become the property of Houston Community College System. Houston Community College System shall gain all common law, statutory and other reserved rights, including the copyright thereto.
ELECTRICAL SITE PLAN POWER
Scale: As Noted
SE200



GENERAL NOTES:

- A. REFER TO SECOO FOR ADDITIONAL GENERAL NOTES AND SYMBOLS AND ABBREVIATIONS.
- B. SCHEDULE ALL WORK ON THE SITE WITH HOUSTON COMMUNITY COLLEGE PRIOR TO SCHEDULING.

DRAWING NOTES:

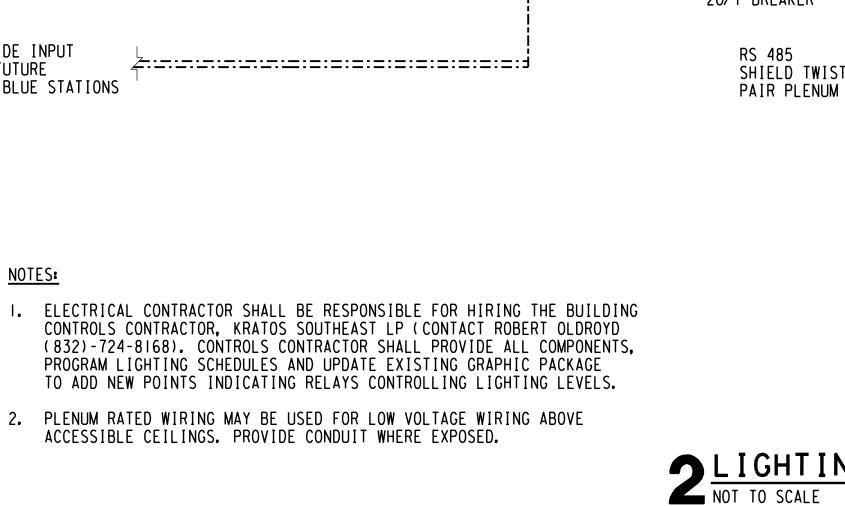
- PROVIDE IN-GROUND PRECAST CONCRETE PULL BOX MANUFACTURED BY BROOKS. 24 X24 BY 12 DEEP. MAKE ALL CONNECTIONS WATERTIGHT. PROVIDE STEEL COVER WITH ELECTRICAL ON COVER, PROVIDE TRAFFIC RATED COVER WHEN INSTALLED IN TRAFFIC AND PARKING AREAS.
- INDICATES CONTACTOR NUMBER, SMALL LETTERS INDICATE PHASE, RE: 2/SE300 FOR ADDITIONAL INFORMATION.
- 3 STUB CONDUIT UP POLE FOR FUTURE COMMUNICATIONS, REFER TO POLE BASE DETAIL, 1/SE300.
- (4) BORE CONDUIT UNDER THE EXISTING SIDEWALK.

# ELECTRICAL SITE PLAN LIGHTING SCALE: 1" = 40' - 0"

	LIGHT FIXTURE SCHEDULE	
	ALL LIGHT FIXTURES SHOWN ARE NOT NECESSARILY USED ON THE PROJECT COORDINATE TYPES WITH SITE LIGHTING PLANS	
TYPE	DESCRIPTION	Watts/ Luminaire
	FIXTURE: MOONGOOSE PARKING AREA LIGHT WITH INTEGRAL ARCHITECTURAL ARM SUITABLE FOR SITE LINK MOUNTING. (1) VERTICAL 400W PULSE START METAL HALIDE LAMP, 480V, SINGLE PHASE, ENERGY SAVING LOW LOSS BALLAST, TEMPERED FLAT GLASS LENS, SYMMETRICAL IES FULL CUT-OFF DISTRIBUTION, GRAPHITE POWDER COAT (TIGER DRYLAC METALLIC #P5 49/80180-C), ARCHITECTURAL ARM MOUNTING.	
A1	MANUFACTURER: (1) HOLOPHANE G40LPM48LSFAA-SL-HCCA MONGOOSE WITH ARCHITECTURAL ARM+(4)TNUT3/8-10TPD5+(1)EC-1197+(1) SITELINK STL23000D5P0-SPCL-HCCA+STL2POLEKITD5P0+AB-27-4+TMP40000A	509
	POLE: MEDIUM DUTY POLE, 30' HIGH, EXTRUDED ALUMINUM SHAFT, ALUMINUM ALLOY POLE TOP AND BASE WITH NUT COVERS, HAND HOLE WITH STAINLESS STEEL TAMPER-RESISTANT SCREWS, GRAPHITE POWDER COAT (TIGER DRYLAC METALLIC #P5 49/80180-C), WITH ANCHOR BOLT SET. LAMP:(1) SYLVANIA 64189 LAMP - MS400/PS/BU-ONLY/BT28	
	<u>FIXTURE:</u> MOONGOOSE PARKING AREA LIGHT WITH INTEGRAL ARCHITECTURAL ARM SUITABLE FOR SITE LINK MOUNTING. (2) VERTICAL 400W PULSE START METAL HALIDE LAMP, 480V, SINGLE PHASE, ENERGY SAVING LOW LOSS BALLAST, TEMPERED FLAT GLASS LENS, SYMMETRICAL IES FULL CUT-OFF DISTRIBUTION, GRAPHITE POWDER COAT (TIGER DRYLAC METALLIC #P5 49/80180-C), ARCHITECTURAL ARM MOUNTING.	
A2	MANUFACTURER: (2) HOLOPHANE G40LPM48LSFAA-SL-HCCA MONGOOSE WITH ARCHITECTURAL ARM+(4)TNUT3/8-10TPD5+(2)EC-1197+(1) SITELINK STL23000D5P0-SPCL-HCCA+STL2POLEKITD5P0+AB-27-4+TMP40000A	1018
	POLE: MEDIUM DUTY POLE, 30' HIGH, EXTRUDED ALUMINUM SHAFT, ALUMINUM ALLOY POLE TOP AND BASE WITH NUT COVERS, HAND HOLE WITH STAINLESS STEEL TAMPER-RESISTANT SCREWS, GRAPHITE POWDER COAT (TIGER DRYLAC METALLIC #P5 49/80180-C), WITH ANCHOR BOLT SET. LAMP:(2) SYLVANIA 64189 LAMP - MS400/PS/BU-ONLY/BT28	
	<u>FIXTURE:</u> MOONGOOSE PARKING AREA LIGHT WITH INTEGRAL ARCHITECTURAL ARM SUITABLE FOR SITE LINK MOUNTING. (3) VERTICAL 400W PULSE START METAL HALIDE LAMP, 480V, SINGLE PHASE, ENERGY SAVING LOW LOSS BALLAST, TEMPERED FLAT GLASS LENS, SYMMETRICAL IES FULL CUT-OFF DISTRIBUTION, GRAPHITE POWDER COAT (TIGER DRYLAC METALLIC #P5 49/80180-C), ARCHITECTURAL ARM MOUNTING.	
A3	MANUFACTURER: (3) HOLOPHANE G40LPM48LSFAA-SL-HCCA MONGOOSE WITH ARCHITECTURAL ARM+(4)TNUT3/8-10TPD5+(3)EC-1197+(1) SITELINK STL23000D5P0-SPCL-HCCA+STL2POLEKITD5P0+AB-27-4+TMP40000A	1527
	POLE; MEDIUM DUTY POLE, 30' HIGH, EXTRUDED ALUMINUM SHAFT, ALUMINUM ALLOY POLE TOP AND BASE WITH NUT COVERS, HAND HOLE WITH STAINLESS STEEL TAMPER-RESISTANT SCREWS, GRAPHITE POWDER COAT (TIGER DRYLAC METALLIC #P5 49/80180-C), WITH ANCHOR BOLT SET. LAMP:(3) SYLVANIA 64189 LAMP - MS400/PS/BU-ONLY/BT28	
	FIXTURE: HALLBROOK PEDESTRIAN FIXTURE WITH BISHOP'S CROOK PENDANT ARM, SUITABLE FOR SITELINK MOUNTING, VERTICAL 175 WATT PULSE START METAL HALIDE POLE MOUNTED WALKWAY FIXTURE, PRISMATIC GLASS BOWL REFRACTOR, SYMETRICAL IES FULL CUT-OFF DISTRIBUTION, GRAPHITE POWDER COAT (TIGER DRYLAC METALLIC #P5 49/80180-C), 480V, 1PHASE.	
C1	POLE: FLUTED TRACK POLE, 16'-0" HIGH,EXTRUDED ALUMINUM 4.5" SQUARE SHAFT. CAST 356 ALLOY POLE TOP AND 13" SALEM STYLE BASE. HAND HOLE WITH SS TAMPER RESISTANT SCREWS. GRAPHITE POWDER COAT (TIGER DRYLAC METALLIC #P5 49/80180-C) WITH BOLT COVER.	240
	MANUFACTURER: (1) HOLOPHANE GS175PM482AS75N HALLBROOK+(1)SITELINK SLHLB01F4D5+(2)TNUT3/8-10SL4/5D5+(1)SLGAGMKIT-SPCL+(1)SITELINK SL4S131600D5PO-SPCL-HCCC+AB-31-4+TMP400006	
	LAMP:(1) GE 12622 LAMP MVR175/VBU/PA	
	FIXTURE: W175 WATT PULSE START METAL HALIDE YOLK MOUNTED METROVUE POLE LIGHT, VERTICAL LAMP, PRISMATIC SAG GLASS LENS, SYMETRICAL IES FULL CUT-OFF DISTRIBUTION, GRAPHITE POWDER COAT (TIGER DRYLAC METALLIC #P5 49/80180-C), 480V, 1PHASE.	
L1	POLE: FLUTED TRACK LOCK POLE, 4 MOUNTING TRACKS, 14'-0" HIGH WITH EXTRUDED 6061-T6, 4.5" FLUTED ALUMINUM ALLOY SHAFT, 90 MPH WIND LOAD TIME 1.3 GUST FACTOR. CAST 356 ALLOY POLE TOP AND 13" SALEM STYLE BASE. HAND HOLE WITH SS TAMPER RESISTANT SCREWS. GRAPHITE POWDER COAT (TIGER DRYLAC METALLIC #P5 49/80180-C) WITH BOLT COVER.	240
	MANUFACTURER: SINGLE HOLOPHANE PEDESTRIAN METROVUE YOKE (1)EYP-175PM-48-H-6-A-N+(1)SITELINK SL4S131400D5P3-AB-31-4.	
	LAMP:(1) GE MVR175/VBU/PA	

Panel		SL					Project -	SOUTHEAST COLLEGE EASTSIDE				
Location -		ELECTRICAL ROOM					E&C No.	2670				
Panel Information			Panel Loads			Ph	ase A	Phase B	Phase C	Total		
Voltage		277/480V, 3P, 4W	Panel Lighting VA			7	190	6730			20437	
Panel Type		Panelboard	Panel Receptacle VA				0	0	0	0		
Bus Amps		100A, 100% Neutral	Panel Equipment VA		4		0	0 0		0		
Bus Type		Copper/65,000AIC	FTL VA				0 0 0		0	0		
Panel Mains		100A MLO	Total Connected VA			7	190	6730	6517	20437		
Breaker Mtg		Bolt-In	Total Connected Amps			26 24 24		25	25			
Enclosu	e	NEMA 1 Surface	NEC VA			8	988	8413	8146	25546		
Accesso	ries	Ground Bus	NEC Amps			32		30	29	31		
Ckt.	Bkr.	Circuit Use	Load	Туре	Ph.	Ckt.	Bkr.	Circu	iit Use	Load	Туре	
1	-		4021	2	Α	2	-	_		639	2	
3	30/3	Site Ltg Contactor 1C (Security)	3791	2	В	4	30/3	Site Ltg Contactor 3	C	639	2	
5	-		3808	2	С	6	-	_		639	2	
7	-		2530	2	Α	8		Space				
9	30/3	Site Ltg Contactor 2C	2300	2	В	10		Space				
11	-		2070	2	С	12		Space				
13		Space		2	А	14		Space				
15		Space		2	В	16		Space				
17		Space		2	С	18		Space				
19		Space			А	20		Space				
21		Space			В	22		Space				
23		Space			С	24		Space				
25		Space			A	26 Space						
27		Space			В	28		Space				
29		Space			С	30		Space				
Load Type	es: 0 = Rece	pts (per NEC), 1= Equip. (100%), 2 = Lighting	(125%), 3 = A/C (	(100%), 4	- = Heati	ng (100%)	, 5 = Lgst. M	otor (125%), 6 = Kitchen	Equip. (per NEC)			
Notes:												

Houston Community College System
Hccs-Construction Department
3100 Main, 12th Floor Houston, Texas, 77002 Voice: 713.718.5168 reynaldo.pradia@hccs.edu
THOMAS J. BEUKE
THE SEAL APPENDING ON THIS DRAWING WAS AUTHORIZED
BT P.E. 53019 DN 3-26-20 TX Firm Registration No: F-003068
Issue: 3-02-12 Issued for Bid and Construction
<u>3-26-12</u> ADD #1
😚 llewelyn-davies sahni
architecture + planning + design 5120 Woodway, Suite 8010
Houston, TX 77056 p: 713.850.1500 f: 713.850.1023 e: info@theldnet.com
E&C
Engineers & Consultants Inc. E&C State of Texas Registration No. F-003068
1010 Lamar, Suite 650 Houston, Texas 77002 Tel 713/580-8800
Fax 713/580-8888 www.eceng.com
Eastside Campus
2670.00 6815 Rustic
Houston, TX 77087 <sub>TJB</sub> MHS
E&C Project No.: A/E Project No.: Drawn By:
Checked By: CAD File:
Ownership of Instruments of Service: All reports, plans, specifications, computer files, field data, notes & other documents and instruments prepared for
Houston Community College System as instruments of service shall become the property of Houston Community College System. Houston Community College System shall gain all common law, statutory and other reserved rights, including the copyright thereto.
ELECTRICAL SITE PLAN LIGHTING
Scale: As Noted
SE201

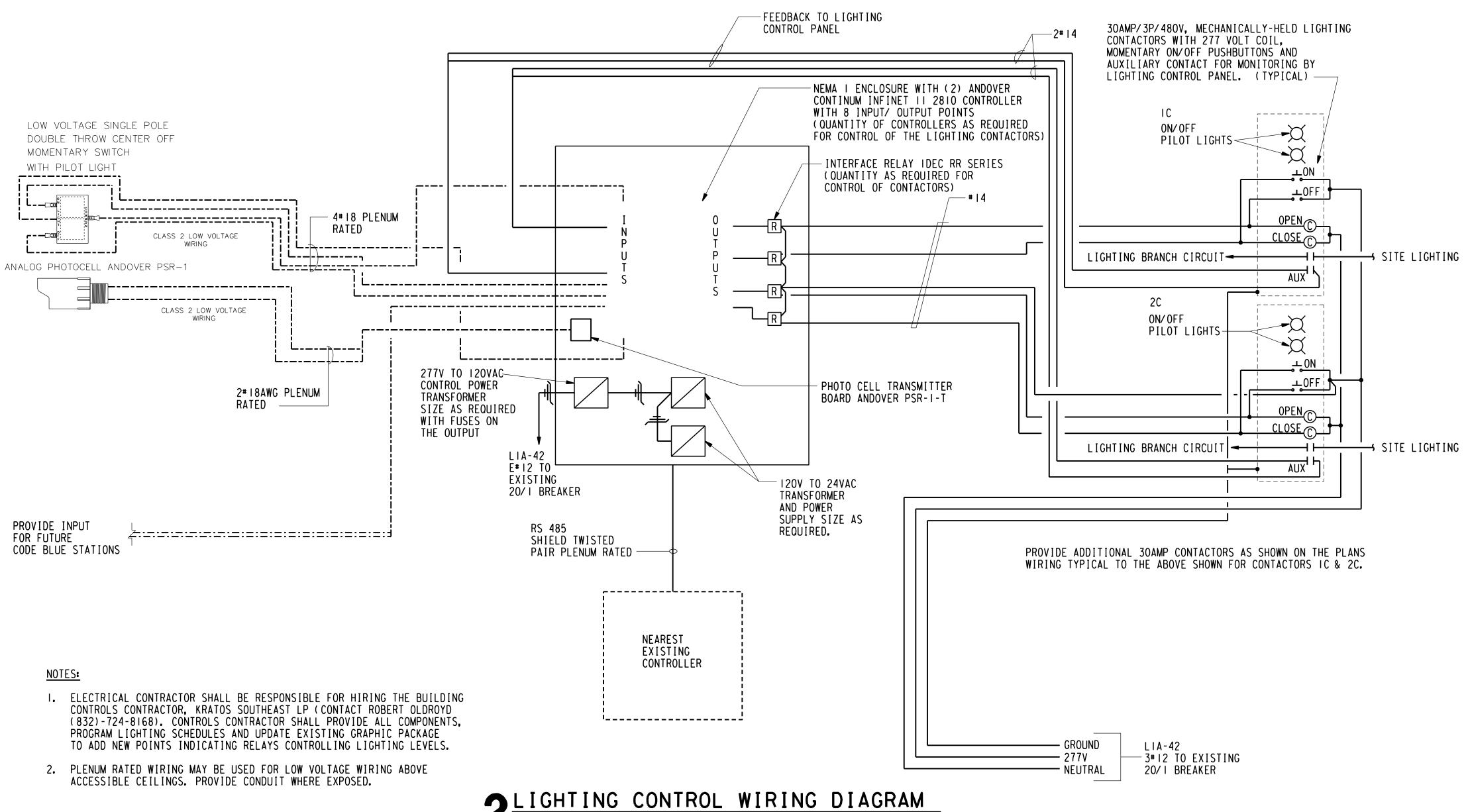


NEW CENTERPOINT

۷\_\_\_\_\_

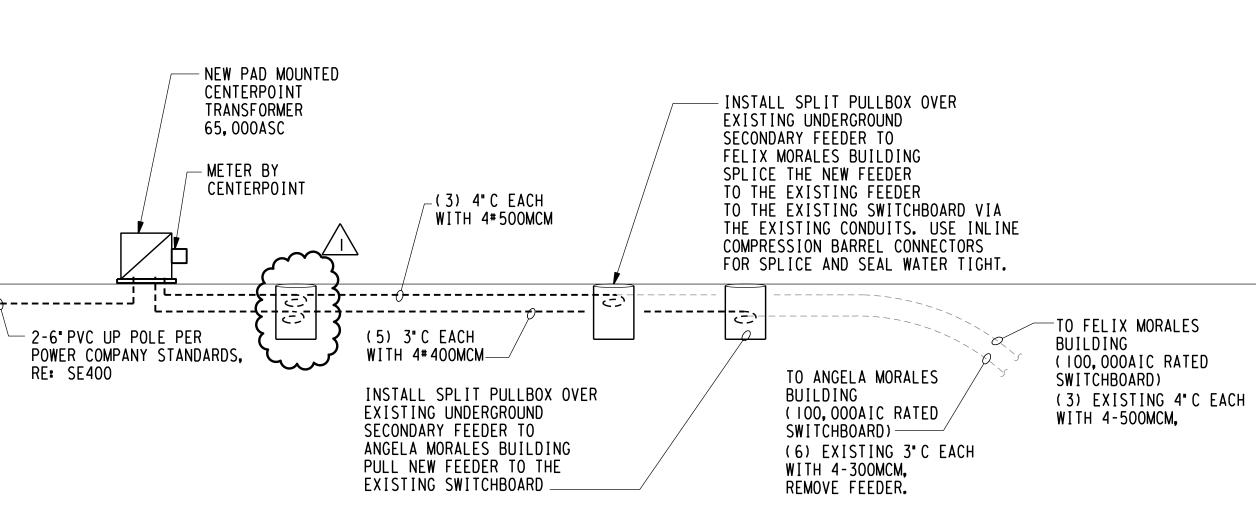
RE: SE400

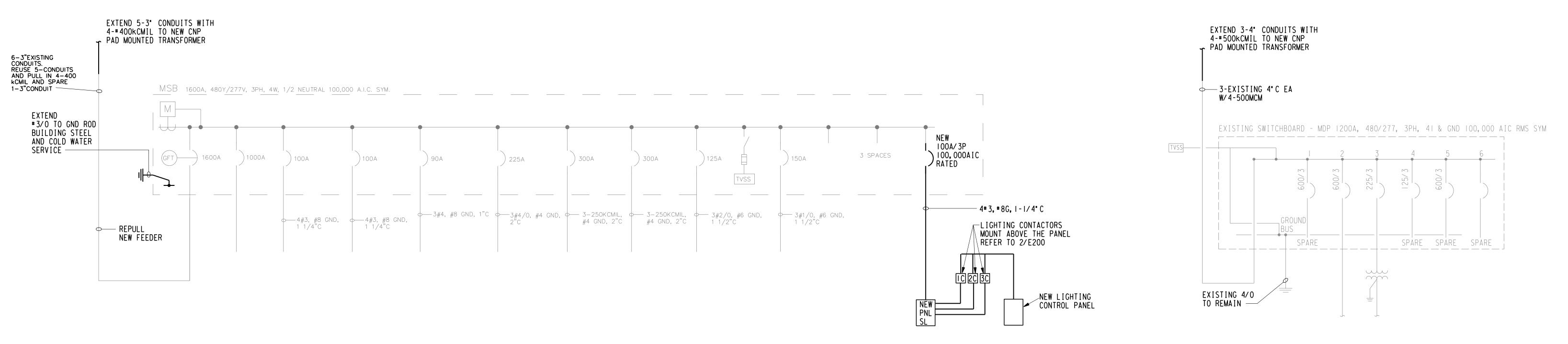
TERMINAL POLE -



SELECTRICAL ONE LINE DIAGRAM

NOT TO SCALE



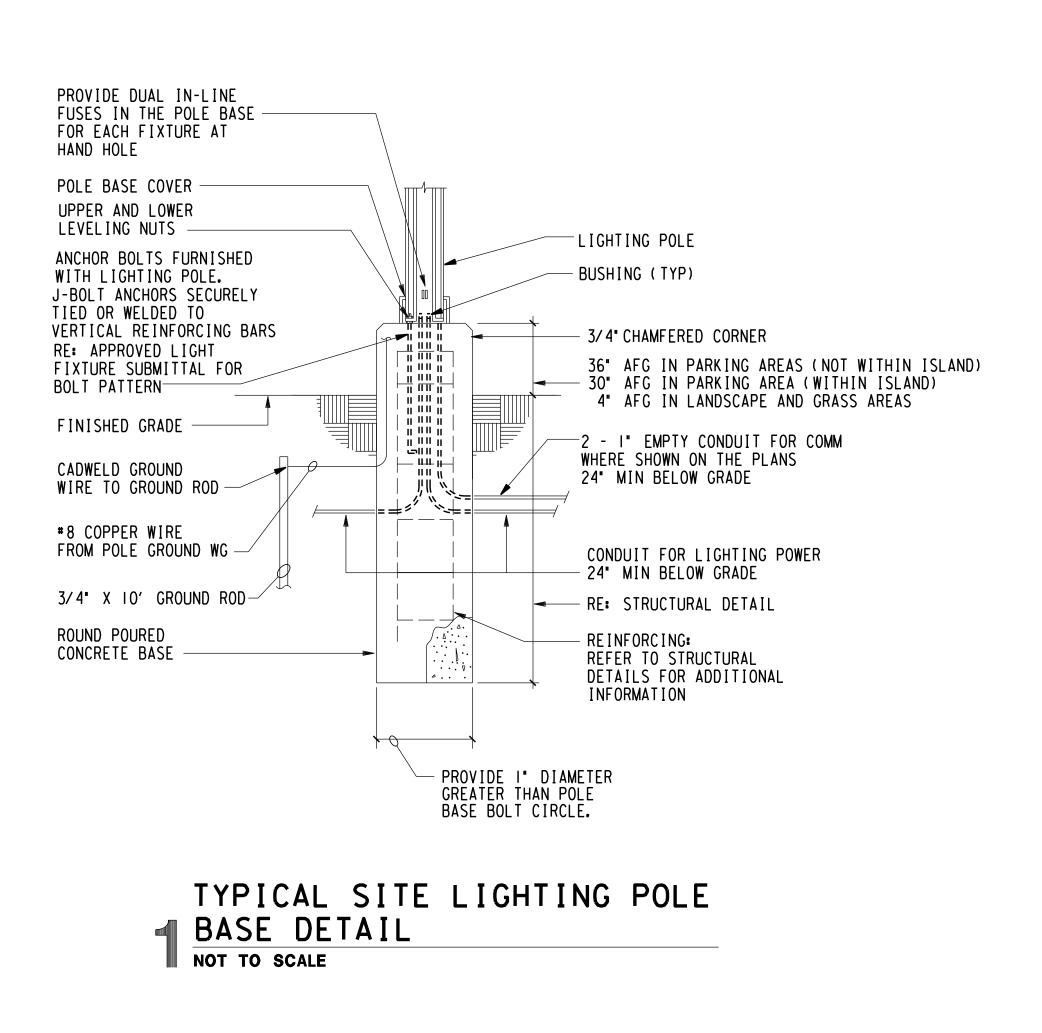


### ELECTRICAL PARTIAL ONE LINE DIAGRAM (ANGELA BLDG.)

NOTE: ALL SHUT DOWN REQUIRED TO INSTALL NEW FEEDERS TO BE DOWN ON WEEKENDS, COORDINATE WITH HCC AND CENTERPOINT.

## ELECTRICAL PARTIAL ONE LINE DIAGRAM (FELIX BLDG.)

	kVA	Amps
652 kVA	652 163	785 196
	20	25
	5	6
-	841kVA	1011A
	652 kVA -	652 kVA 652 163 20 5



HCCC
<section-header><section-header><section-header><text></text></section-header></section-header></section-header>
THOMAS J. BEUKE THOMAS J. BEUKE THOMAS J. BEUKE THOMAS J. BEUKE THOMAS J. BEUKE S 53019 S 53019 TONAL THE SEAL APPERATING ON THIS DRAWING WAS AUTHORIZED BY MANDA LANDER P.E. 53019 DN 3-24-220 TX Firm Registration No: F-003068
Issue: <u>3-02-12</u> Issued for Bid and Construction <u>3-26-12</u> ADD #1
bise bise bise bise bise bise bise bise
EB&C Engineers & Consultants Inc. E&C State of Texas Registration No. F-003068 1010 Lamar, Suite 650 Houston, Texas 77002 Tel 713/580-8800 Fax 713/580-8888 www.eceng.com
Eastside Campus
6815 Rustic Houston, TX 77087
E&C Project No.: 2670.00 A/E Project No.: Drawn By: MHS Checked By: TJB CAD File: MHS
Ownership of Instruments of Service: All reports, plans, specifications, computer files, field data, notes & other documents and instruments prepared for Houston Community College System as instruments of service shall become the property of Houston Community College System. Houston Community College System shall gain all common law, statutory and other reserved rights, including the copyright thereto.
ELECTRICAL RISER DIAGRAM AND DETAILS Scale: As Noted
SE300